# **HONEYCOMB SHADES**



Energy-efficient and modern, these shades help regulate sound, light, and temperature in any space, with a simple folded look.

- 100% polyester fabric repels dust and dirt
- No visible cords or cord holes reduce light leaks
- White backing provides a uniform, neutral look from outside

# OPACITY





Light Filtering

Room Darkening

LIFT SYSTEMS



# **SPECIAL LIFT SYSTEMS**



Thermal insulation for superior temperature control

**TOP-DOWN / BOTTOM-UP** 

2-IN-1 HEADRAIL

### SNOW WHITE



H25100 / H25100D



H45100 / H45100D

H45125 / H45125D



H38100T / H38100TD





H25125 / H25125D

PETAL

STRAW



H25206 / H25206D







H38125T / H38125TD

H38206T / H38206TD



BEIGE



H25145 / H25145D

H25357 / H25357D

MAHOGANY



H25295 / H25295D

JAVA








H38145T / H38145TD



H38357T / H38357TD



H38295T /H38295TD









H45295 / H45295D









H45414 / H45414D




H25378 / H25378D





H38378T / H38378TD

### PEBBLE







H25822 / H25822D









H38823T / H38823TD

H38822T / H38822TD






H45302 / H45302D


ROYAL BLUE



H25047 / H25047D



H45047 / H45047D




H38302T / H38302TD

H38047T / H38047TD









H25307

DARK BROWN

SAGE





H25307D

H25895D

H25504D

H25905D

NIGHT SKY






LIGHT GRAY



H25820D

H25016D







H25897 H25897D

H25904D

H25016

ALMOST BLACK

GREIGE



WHEAT



H25306D

WATER RESISTANT CLOUD




H25100WD / H45100WD

PEWTER

QUICKSILVER

SWAN





H25101WD / H45101WD









## SEASHELL

CORK





H25430P / H25430PD

H45323P / H45323PD



















H25504

DOLPHIN GRAY





H25206P / H25206PD


















SILVER BACK (BACKS SHOWN)

H25034S

H25100S



H25034SD

H25100SD

NEBULA

H25047WD / H45047WD

H25504WD / H45504WD





H45145P / H45145PD



H25323P / H25323PD




H45302P / H45302PD



H45034SD









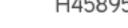
H45100S

D = Room Darkening










SHEER

KNITTED


ICICLE

WHITE SHEER (USED FOR TOP/DOWN BOTTOM UP)




H25000


METALLIC SHEER ROSWELL











FLINT

H25895M / H45895M























H45430P / H45430PD